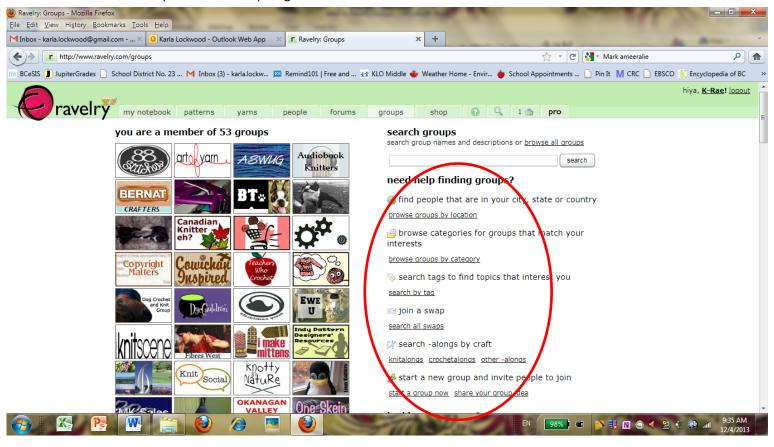
Intro to Ravelry Groups and Forums

More than just patterns, Ravelry is an online community of fibre artists. After you've set up your profile you can begin to browse Groups on Ravelry. Groups can be created by any member of Ravelry and range in topics from cat lovers to knitting designers to Ashford spinning wheels.

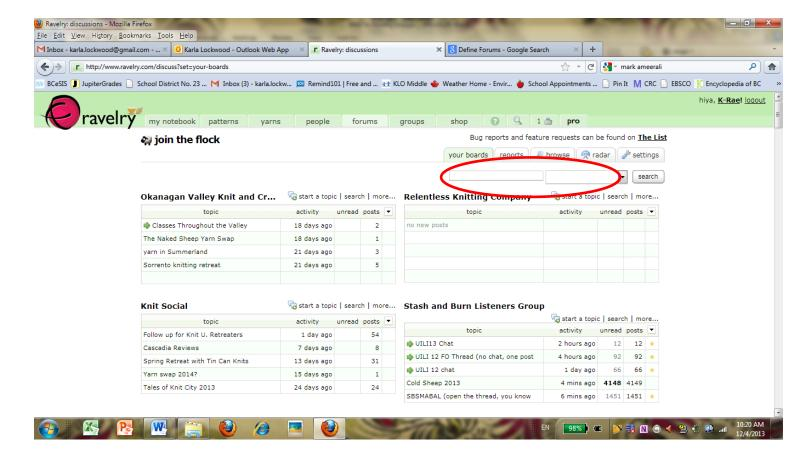
Click the 'Groups' tab at the top to get started.



Ravelry gives you many options to find groups. You can search key words or look for groups that are more specific to your interest. These are things like location, swaps and craft alongs. Have fun browsing!

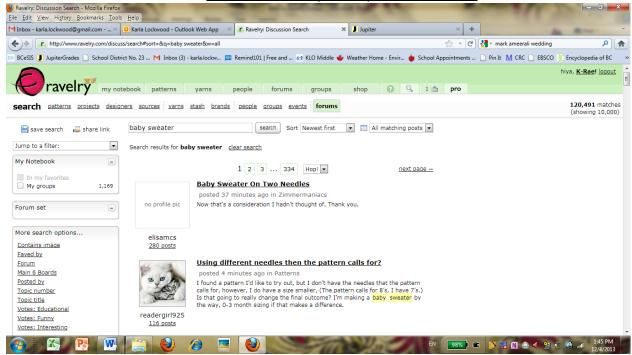
Intro to Ravelry Groups and Forums

With every Group there is a Forum. A forum is an online avenue where questions can be answered and ideas shared. By clicking on the forums tab at the top it will take you to a page that looks like this.



If you have a question it's likely already been answered. Use the search box on the top right and select "all forums" from the drop down menu. I searched 'baby sweater' and got over 120 000 matches. Using the search tool is another great way to find Groups with common interests to your own.

Intro to Ravelry Groups and Forums



If your question is not answered or it's more a question for a specific group, click on the Group name where you would like to post your question. Once in the specific group page you will see avatars and ravelry names of other members, projects they've shared with the group among other updates along the right hand side of the page. Scroll through the threads and see if there's an appropriate place to post your question otherwise click on 'start a topic' and ask it by starting a new thread.

